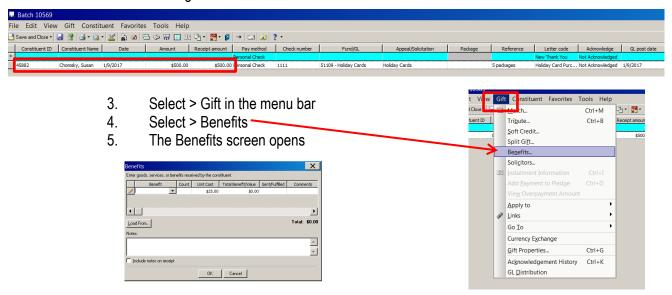
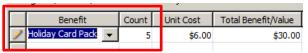
How to Add Gift Benefits in Batch

When entering gifts that include a benefit, i.e. tickets or holiday cards, it is important to add the benefit to the gift record. Doing this will modify the receipt amount for letters that include the receipt field and year end statements.

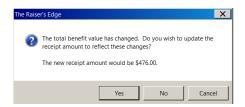
- 1. Create a gift batch
- 2. Enter the donor and gift to the record

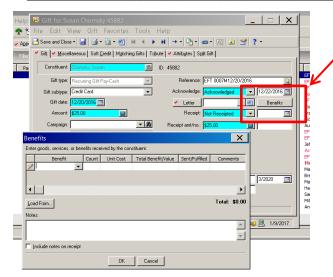


6. Select the benefit from the drop down list and add the number (count)



7. You might get a confirmation pop-up Click YES and continue





IF the batch is already committed the benefits can be added by selecting the "Benefits" button on the gift record

Comedy Night 2017			
Level	#Tkts	Cost	FMV
Benefactor	30	\$50,000	\$48,000
Side Splitting	20	\$25,000	\$24,000
Chortle	16	\$15,000	\$14,200
Hoot	12	\$10,000	\$9,400
Cackle	10	\$5,000	\$4,500
Chuckle	6	\$2,500	\$2,200
Giggle	4	\$1,000	\$800
Snicker	2	\$500	\$400
Ticket	1	\$100	\$50